

MICHAEL J. LAMOREAUX, P.E. (NY, NJ, PA, VT, VA & CT) MICHAEL W. WEEKS, P.E. (NY, NJ & PA) LYLE R. SHUTE, P.E., LEED-AP (NY, NJ, PA) PATRICK J. HINES Main Office 33 Airport Center Drive Suite 202 New Windsor, New York 12553

(845) 567-3100 fax: (845) 567-3232

e-mail: mheny@mhepc.com

Principal Emeritus:

RICHARD D. McGOEY, P.E. (NY & PA)

TOWN OF NEWBURGH
PLANNING BOARD
TECHNICAL REVIEW COMMENTS

PROJECT: DORRMANN SUBDIVISION

PROJECT NO.: 21-03

PROJECT LOCATION: SECTION 1, BLOCK 1, LOT 93

REVIEW DATE: 30 APRIL 2021 MEETING DATE: 6 MAY 2021

PROJECT REPRESENTATIVE: TALCOTT ENGINEERING

- 1. Information pertaining to the existing private roadway, Weaver Road, should be provided. The Applicants representative identified that the surveyor will provide this information to the Planning Board prior to the meeting.
- **2.** The existing storage trailer has been depicted to be removed. This will be a condition of any approvals that the trailer be removed signing of the maps.
- **3.** This well should be depicted on the large scale plan.
- **4.** Information regarding the proposed 23 foot wide driveway easement to the adjoining lots now or formerly Stewart, Tax Lot 28.21, was requested to be submitted to the Planning Board Attorney. The Applicants representative have identified they will address this with the Planning Board at the meeting.
- **5.** The Applicants are requesting a waiver of topography on the balance of parcel. Topography has been depicted on an Inset Map 50 scale on the plan.
- **6.** Orange County Planning has reviewed the project and had no comments. A local determination has been issued.
- 7. This office would recommend a Negative Declaration for the two lot subdivision.
- **8.** A Public Hearing for the two lot subdivision is required.

Respectfully submitted,

McGoey, Hauser and Edsall Consulting Engineers, D.P.C.

Patrick J. Hines

Principal

PJH/kbw

Talcott Engineering DESIGN, PLLC

1 GARDNERTOWN ROAD ~ NEWBURGH, NY 12550 (845) 569-8400* ~ (fax) (845) 569-4583

April 9, 2021

Town of Newburgh Planning Board 21 Hudson Valley Professional Plaza Newburgh, NY 12550

Attn: John Ewasutyn, Chairman

Re: Resubmission letter

Town Project No. 2021-03 Dorrmann Subdivision Weaver Road SBL: 1-1-93 AR Zone

Job No. 20177-RDR

Dear John,

The following is our;

Response to Town of Newburgh Planning Board Review Comments review dated 1/29/2021 (Project #2021-03)

- 1) Surveyor will provide by Planning Board Meeting
- 2) 25' frontage is labeled for Lot 1.
- 3) Storage trailer is noted "to be removed."
- 4) Wells and septic are shown as requested.
- 5) Wetland is now delineated and surveyed.
- 6) I will address at the Planning Board Meeting.
- 7) A waiver on topography is requested.
- 8) (No response required)
- 9) (No response required)

Please note that variances were granted on March 25, 2021.

Attached please find 12 sets of prints. I will deliver 1 copy to Dominic Cordisco, Esq., and 1 copy to Pat Hines

Respectfully yours,

Charles T. Brown, P.E. – President Talcott Engineering

Pc: Rob Dorrmann, Client Dominic Cordisco, Esq. w/enc Pat Hines w/enc



Orange County Department of Planning

124 Main Street Goshen, NY 10924-2124 Tel: (845) 615-3840 Fax: (845) 291-2533

Alan J. Sorensen, AICP Commissioner

www.orangecountygov.com/planning planning@orangecountygov.com

County Reply – Mandatory Review of Local Planning Action as per NYS General Municipal Law §239-l, m, &n

Local Referring Board: Town of Newburgh Planning Board

Applicant:

Rob Dormann

Project Name: Proposed Action:

Dormann 2-lot subdivision 2-lot residential subdivision

Reason for County Review: Within 500 feet of NYS Thruway

Date of Full Statement: 2/10/21

Referral ID #: NBT04-21N

Tax Map #: 11-1-93 Local File #: 2021-03

Comments:

The Planning Department has reviewed the materials submitted regarding the proposed 2-lot subdivision and has found no evidence that intermunicipal or countywide impacts would result from its approval. We advise that caution be exercised during the construction phase so as to not disturb or contaminate the onsite wetlands.

County Recommendation:

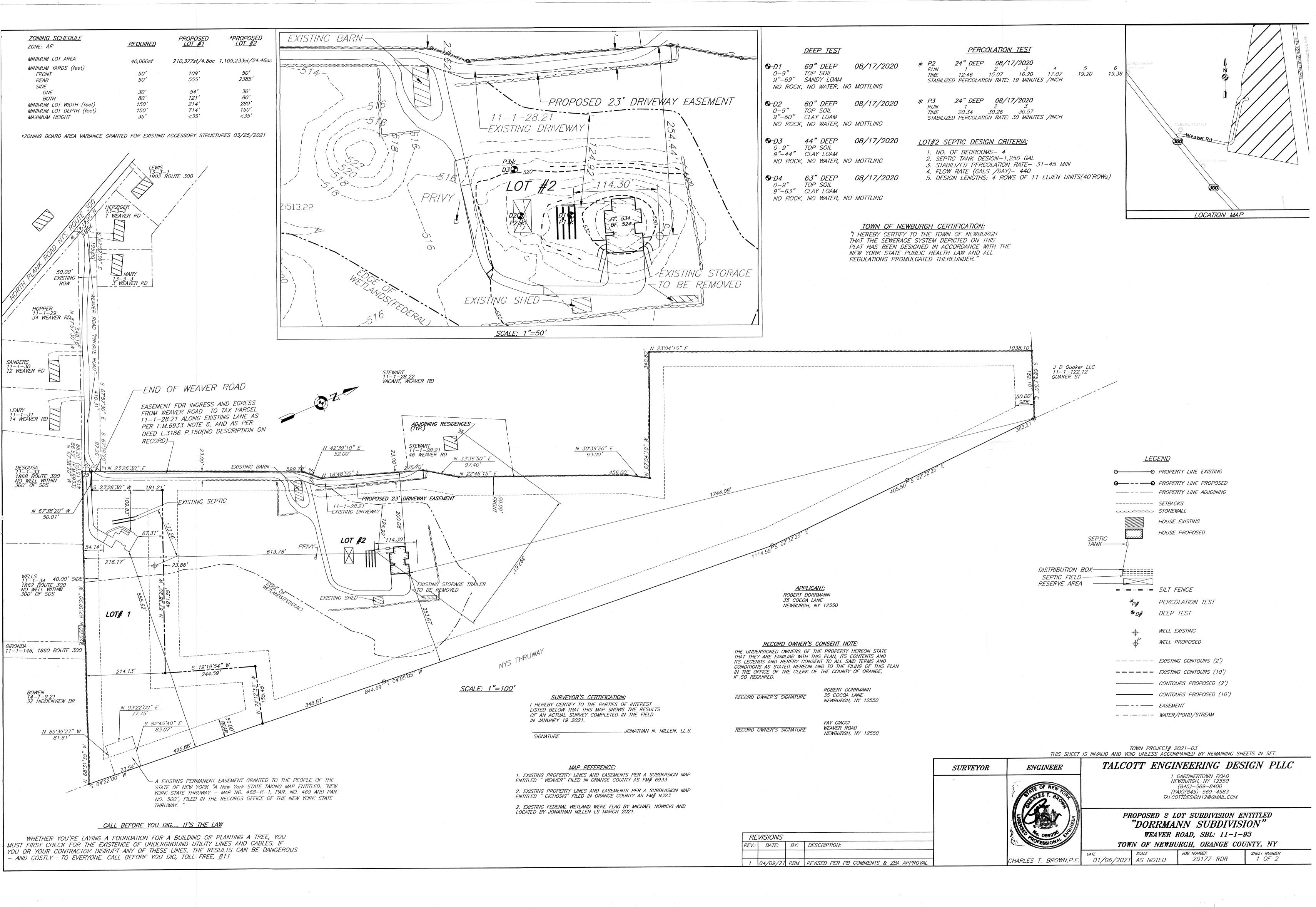
Local Determination

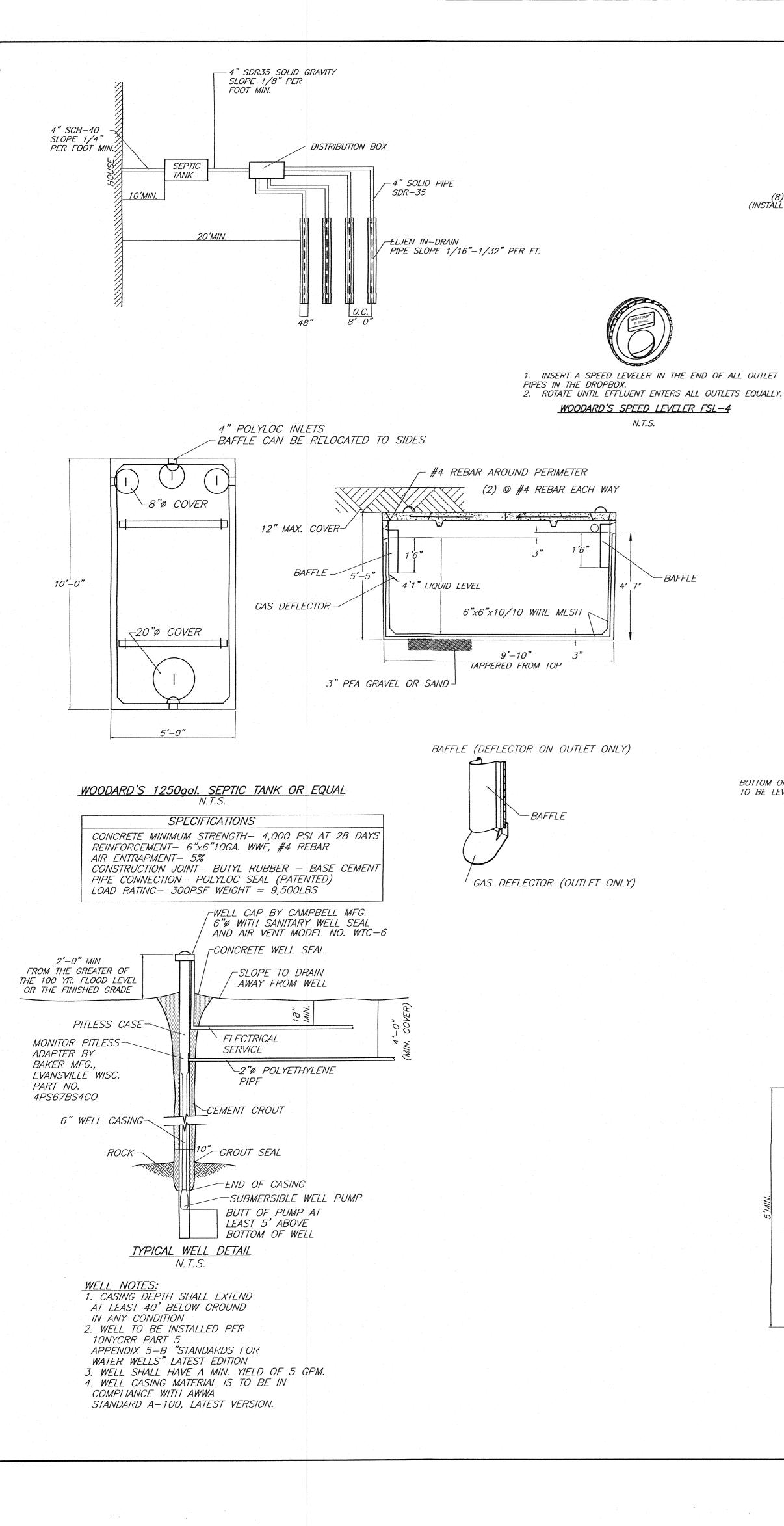
Date: February 23, 2021

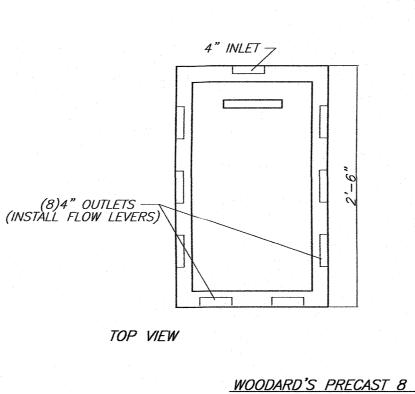
Prepared by: Kelly Morris, Senior Planner

Alan J. Sorensen, AICP Commissioner of Planning

As per NYS General Municipal Law 239-m & n, within 30 days of municipal final action on the above referred project, the referring board must file a report of the final action taken with the County Planning Department. For such filing, please use the final action report form attached to this review or available online at www.orangecountygov.com/planning.







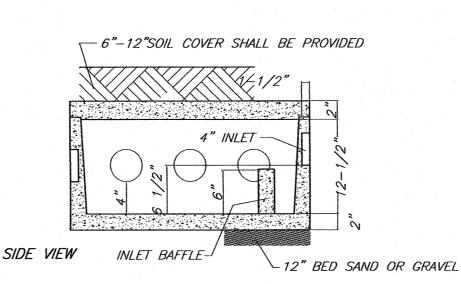
WOODARD'S SPEED LEVELER FSL-4

N.T.S.

-BAFFLE

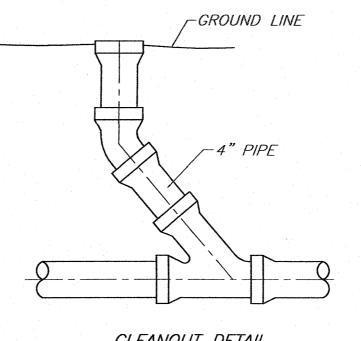
BOTTOM OF TRENCH

TO BE LEVEL



WOODARD'S PRECAST 8 OUTLET DISTRIBUTION BOX N.T.S.

SPECIFICATIONS CONCRETE MINIMUM STRENGTH- 4,000 PSI AT 28 DAYS REINFORCEMENT- FIBER AIR ENTRAPMENT- 5% PIPE CONNECTION: POLYLOK SEAL (PATENTED) LOAD RATING- 300 PSF WEIGHT= 290 lbs



CLEANOUT DETAIL N.T.S.

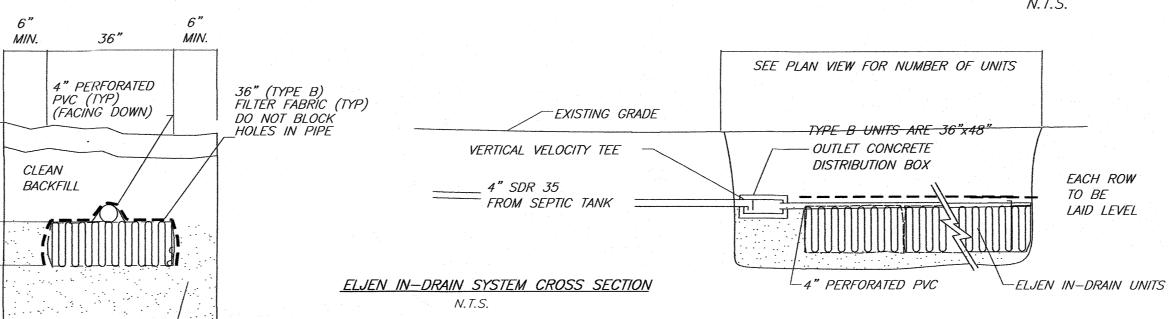
TO BE INSTALLED BEFORE BEND AT ALL BEND LOCATIONS AND AT EVER 75' OF STRAIGHT PIPE. (DO NOT USED WITH PUMP CHAMBER)



1. INSERT A SPEED LEVELER IN THE END OF ALL OUTLET PIPES IN THE DROPBOX. 2. ROTATE UNTIL EFFLUENT ENTERS ALL OUTLETS EQUALLY.

WOODARD'S SPEED LEVELER FSL-4

N.T.S.



N.T.S.

ELJEN IN-DRAIN SYSTEM

REVISIONS

BELOW IS A CHART OUTLINING THE SIEVE REQUIREMENT FOR THE SPECIFIED SAND AS REQUIRED BY ELJEN. ASTM C33 SAND SPECIFICATION

-INSTALLER SHALL INSTALL A 6" LAYER ASTM C33

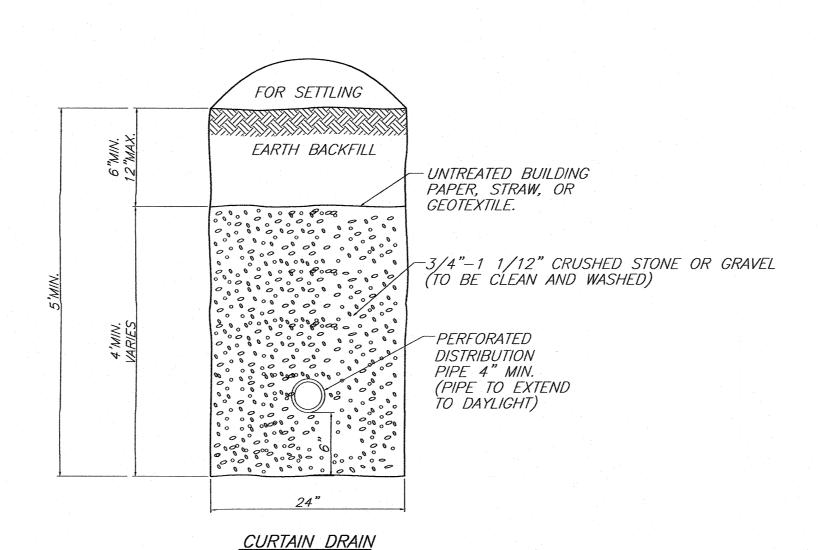
SAND WITH LESS THAN 10% PASSING #100 SIEVE

AND LESS THAN 5% PASSING #200 SIEVE.LISTED

SPECIFICATIONS SQUAŘÉ ÖPENING PERCENT PASSING (WET SIEVE)

0.375" 100.0-100.0 9.5mm 4.75mm 95.0-100.0 2.36mm 80.0-100.0 1.18mm 50.0-85.0 #30 600um 25.0-60.0 #50 300um 5.0-30.0 #100 150um <10.0 #200 <5.0 75um

SIEVE SIZE



N.T.S.

SEPTIC SYSTEM GENERAL NOTES:

8. DISTRIBUTION LINE ARE TO BE CAPPED.

- ALL PORTIONS OF THE SEPTIC FIELD WILL BE A MINIMUM DISTANCE OF 200 FEET UP SLOPE AND 100 FEET DOWN SLOPE FROM ANY WELL.
- SEPTIC TANK TO BE LOCATED A MINIMUM DISTANCE OF 10 FEET FROM
- ANY BUILDING OR PROPERTY LINE. CELLAR DRAINS, ROOF DRAINS OR FOOTING DRAINS SHALL NOT BE
- DISCHARGED IN THE VICINITY OF ABSORPTION FIELD. 4. NO SWIMMING POOLS, DRIVEWAYS, OR STRUCTURES THAT MAY COMPACT THE SOIL
 - SHALL BE CONSTRUCTED OVER ANY PORTION OF THE ABSORPTION FIELD.
- 5. NO TRENCHES TO BE INSTALLED IN WET SOIL. 6. RAKE SIDES AND BOTTOM OF TRENCH PRIOR TO PLACING GRAVEL IN
 - ABSORPTION TRENCH.
- 7. GROUT ALL PIPE PENETRATIONS TO CONC. SEPTIC TANK & DISTRIBUTION BOX.
- 9. THE PERIMETER OF THE ABSORPTION FIELD SHOULD BE GRADED TO DIVERT SURFACE WATER. 10. ALL NEWLY DISTURBED AREAS SHALL BE IMMEDIATELY STABILIZED UPON
- CONSTRUCTION COMPLETION USING GRASS SEED & MULCH. 11. NO SEWAGE SYSTEM SHALL BE PLACED WITHIN 35' OF ANY WATER COURSE
- DRAINAGE DITCH.
- 12. ALL LAUNDRY AND KITCHEN WASTES SHALL BE DISCHARGED INTO SEWAGE
- 13. BENDS SHALL BE USED WHEN ENTRANCE OR EXIT FROM SEPTIC TANK IS NOT APPROXIMATELY STRAIGHT. IF BENDS ARE USED AT POINTS OTHER
- THAN ENTRANCE OR EXIT POINTS, THEN A CLEANOUT IS REQUIRED. 14. THE DESIGN AND LOCATION OF THE SANITARY FACILITIES SHALL NOT BE
- CHANGED WITHOUT RESUBMISSION FOR APPROVAL 15. HEAVY EQUIPMENT SHALL BE KEPT OFF THE AREA OF THE ABSORPTION FIELDS EXCEPT DURING THE ACTUAL CONSTRUCTION. THERE SHALL BE NO UNNECESSARY MOVEMENT OF CONSTRUCTION EQUIPMENT IN THE
- ABSORPTION FIELD AREA BEFORE, DURING, OR AFTER CONSTRUCTION. 16. THIS SYSTEM WAS NOT DESIGNED TO ACCOMMODATE GARBAGE GRINDERS, JACUZZI TYPE SPA TUBS OVER 100 GALLONS. OR WATER CONDITIONERS AS SUCH, THESE ITEMS SHALL NOT BE INSTALLED UNLESS THE SYSTEM IS REDESIGNED TO ACCOUNT FOR THESE.
- 17. THERE MUST BE AN UNINTERRUPTED POSITIVE SLOPE FROM THE SEPTIC TANK (OR ANY PUMPING OR DOSING CHAMBER) TO THE HOUSE, ALLOWING SEPTIC GASES TO DISCHARGE THROUGH THE STACK VENT.
- 18. THE PURCHASER OF THIS LOT SHALL BE PROVIDED WITH A COPY OF THE APPROVED PLANS AND AN ACCURATE AS-BUILT DRAWING OF ANY EXISTING SANITARY FACILITIES.
- 19. A SEPTIC SYSTEM CERTIFICATION SHALL BE SUBMITTED TO THE BUILDING INSPECTOR PRIOR TO RECEIVING A CERTIFICATION OF OCCUPANCY (C.O.)

STANDARD NOTES:

THE DESIGN, CONSTRUCTION AND INSTALLATION SHALL BE IN ACCORDANCE WITH THIS PLAN AND GENERALLY ACCEPTED STANDARDS IN EFFECT AT THE TIME OF CONSTRUCTION WHICH INCLUDE:

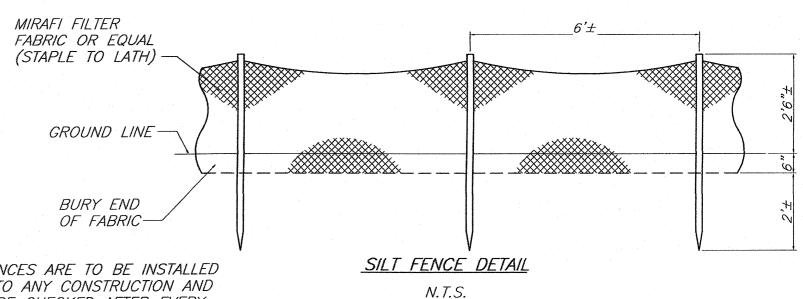
"APPENDIX 75-A, WASTE TREATMENT - INDIVIDUAL HOUSEHOLD SYSTEMS, NEW YORK STATE SANITARY CODE." "GREEN BOOK: RESIDENTIAL ONSITE WASTEWATER TREATMENT SYSTEMS

DESIGN HANDBOOK 2012 "RURAL WATER SUPPLY, NEW YORK STATE DEPARTMENT OF HEALTH." "PLANNING THE SUBDIVISION AS PART OF THE TOTAL ENVIRONMENT, NEW YORK STATE DEPARTMENT OF HEALTH."

"THIS PLAN IS APPROVED AS MEETING THE APPROPRIATE AND APPLIED TECHNICAL STANDARDS, GUIDELINES, POLICIES AND PROCEDURES FOR ARRANGEMENT OF SEWAGE DISPOSAL AND TREATMENT AND WATER SUPPLY FACILITIES.

ALL WELLS AND S.D.S. EXISTING OR APPROVED WITHIN 200' OF THE PROPOSED WELLS AND S.D.S. ARE SHOWN ON THIS PLAN ALONG WITH ANY OTHER ENVIRONMENTAL HAZARDS IN THE AREA THAT MAY AFFECT THE DESIGN AND FUNCTIONAL ABILITY OF THE S.D.S. AND WELL. IT SHALL BE DEMONSTRATED BY THE CONTRACTOR TO THE CERTIFYING ENGINEER THAT THE SEPTIC TANK IS SEALED, WATER TIGHT AND ACCEPTABLE FOR USE. THIS SHALL REQUIRE, AS A MINIMUM, THE FILLING OF THE TANK WITH WATER TO OBSERVE IF IT IS IN FACT SEALED, WATERTIGHT AND ACCEPTABLE FOR USE. ALL PROPOSED WELLS AND SERVICE LINES ON THIS PLAN ARE ACCESSIBLE FOR INSTALLATION AND PLACEMENT.

TRENCH BOTTOMS TO BE SET LEVEL AND PARALLEL TO EXISTING CONTOURS.




SILT FENCES ARE TO BE INSTALLED PRIOR TO ANY CONSTRUCTION AND SHALL BE CHECKED AFTER EVERY

RAIN STORM. SILT FENCES ARE TO BE REPLACED AS NECESSARY DUE TO DAMAGE OR WHEN FILLED WITH SILT. SILT IS TO BE REMOVED IN FRONT OF FENCES REGULARLY TO PREVENT EXCESSIVE SOIL BEARING WEIGHT ON THE FENCES.

NOTE:

IT SHALL BE THE RESPONSIBILITY OF THE CONTRACTOR TO PROVIDE AND INITIALIZE EROSION CONTROL MEASURES. SILT FENCES ARE TO BE USED FOR SILTATION CONTROL AROUND ALL AREAS THAT WILL BE DISRUPTED DURING CONSTRUCTION. SILT FENCES ARE TO BE MAINTAINED TO THE SATISFACTION OF THE ENGINEER AND WILL BE REMOVED BY THE CONTRACTOR ONCE GROUND COVER IS REESTABLISHED.

THIS SHEET IS INVALID AND VOID UNLESS ACCOMPANIED BY REMAINING SHEETS IN SET.



TALCOTT ENGINEERING DESIGN PLLC

1 GARDNERTOWN ROAD NEWBURGH, NY 12550 (845)-569-8400 (FAX)(845)-569-4583 TALCOTTDESIGN12@GMAIL.COM

PROPOSED 2 LOT SUBDIVISION ENTITLED "DORRMANN SUBDIVISION" WEAVER ROAD, SBL: 11-1-93

TOWN OF NEWBURGH, ORANGE COUNTY, NY

REV.: DATE: BY: DESCRIPTION: 1 04/09/21 RBM REVISED PER PB COMMENTS & ZBA APPROVAL

CHARLES T. BROWN,P.E.

01/06/202 NTS 20177-RDR

2 OF 2