# Talcott Engineering DESIGN, PLLC

1 GARDNERTOWN ROAD ~ NEWBURGH, NY 12550 (845) 569-8400\* ~ (fax) (845) 569-4583

September 8, 2021

Town of Newburgh Planning Board 21 Hudson Valley Professional Plaza Newburgh, NY 12550

Attn: John Ewasutyn, Chairman

Re: Resubmission letter
Town Project No. 2021-07
Serviss Subdivision
1298 Union Avenue
SBL: 14-1-48
R2 Zone
Job No. 20244-HHS

Dear John,

The following is our response to Town of Newburgh Planning Board Review comments for meeting date May 6, 2021 (Project #2021-07) in order of comments;

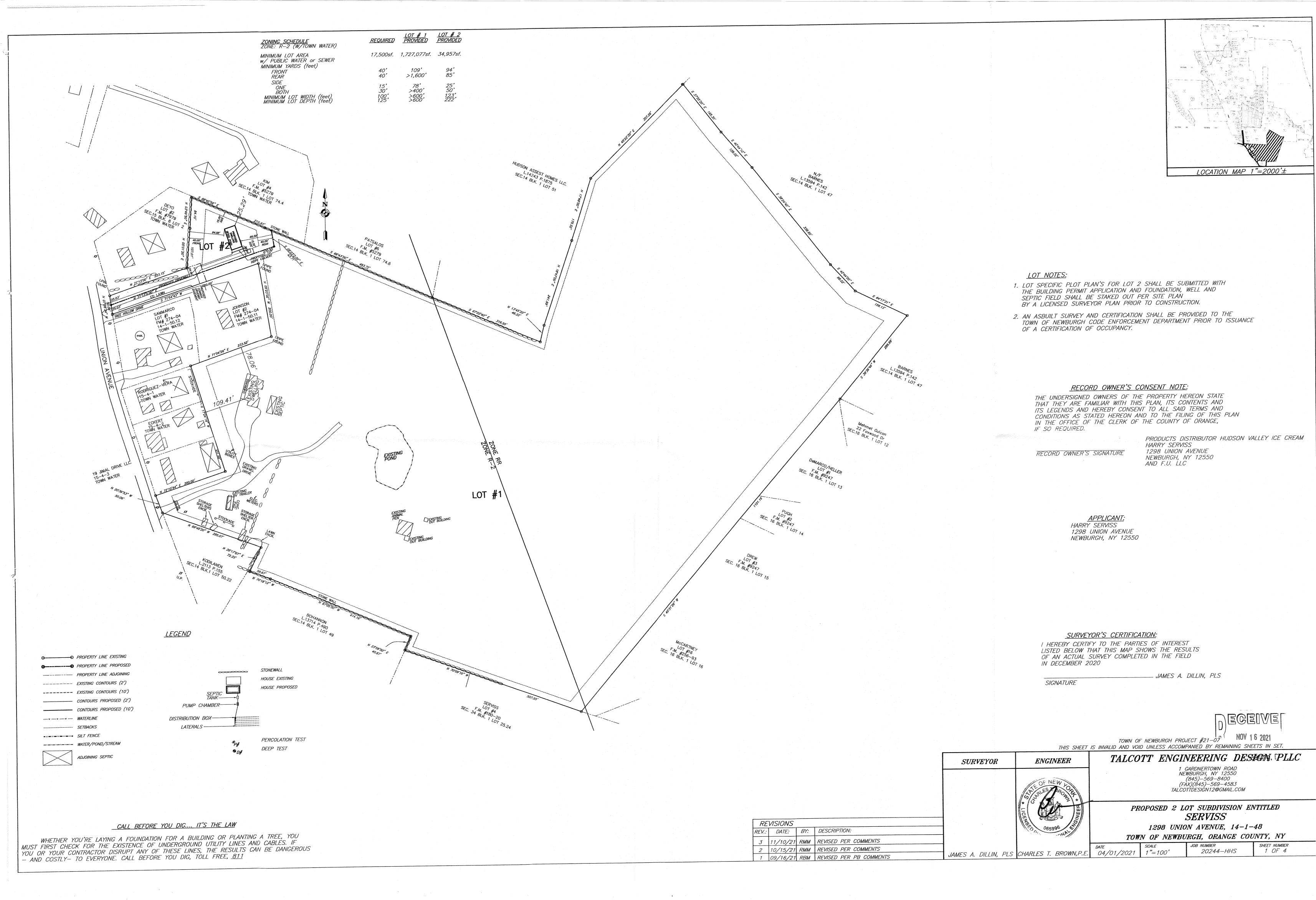
- 1) A set of plans has been sent to the Highway Department and the driveway location has been marked out in paint.
- 2) Location map revised.
- 3) Bulk table revised.
- 4) Proposed water service added to sheet 2.
- 5) Proposed driveway grading added to sheet 2.
- 6) Proposed driveway grading with swales added to sheet 2.
- 7) No response required.
- 8) Revised owners added to sheet 1.
- 9) No response required.
- 10) Adjoining items with 200'.
- 11) Combined entrance has been added to sheet 2.
- 12) Proposed serviced line size has been added to sheet 2.
- 13) Water system notes have been revised on sheet 4.

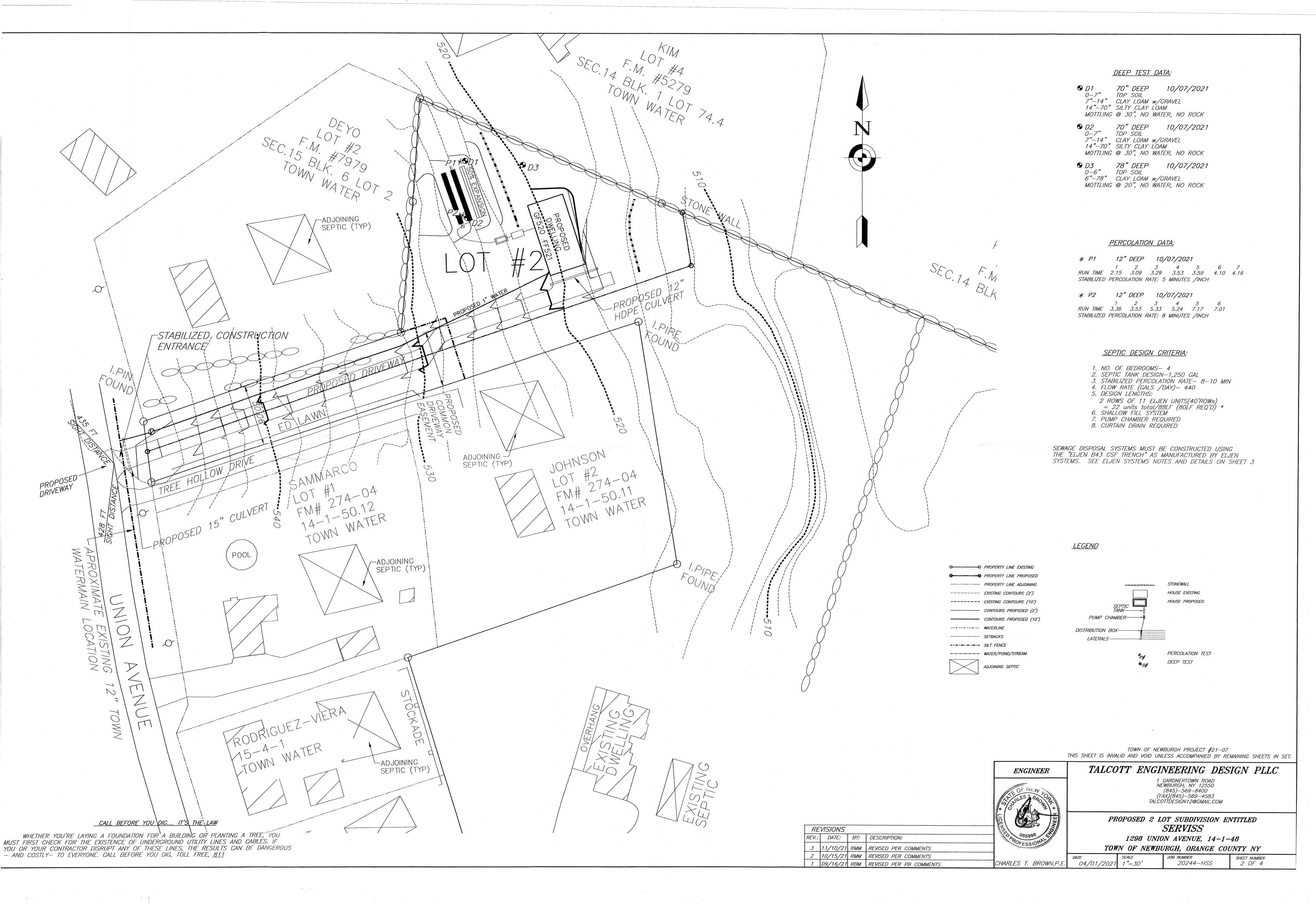
On your authorization, I will deliver 12 sets of prints to you. I will PDF 1 copy to Dominic Cordisco, Esq., and deliver 1 copy to Pat Hines.

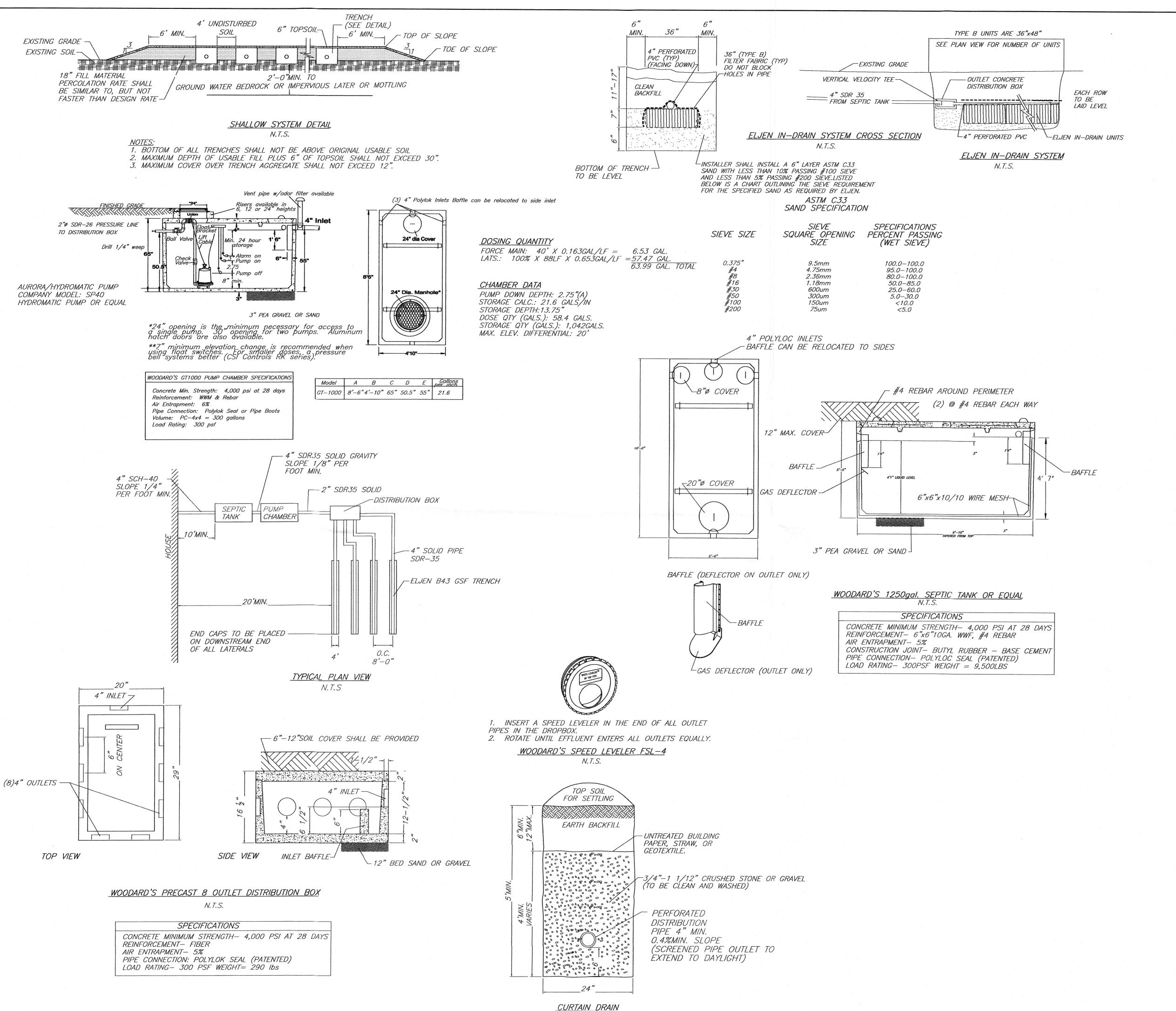
Respectfully yours,

Charles T. Brown, P.E. – President Talcott Engineering

Pc: Dominic Cordisco, Esq. Pat Hines Harry Serviss







#### SEPTIC SYSTEM GENERAL NOTES:

- 1. ALL PORTIONS OF THE SEPTIC FIELD WILL BE A MINIMUM DISTANCE OF 200 FEET UP SLOPE AND 100 FEET DOWN SLOPE FROM ANY WELL.
- SEPTIC TANK TO BE LOCATED A MINIMUM DISTANCE OF 10 FEET FROM ANY BUILDING OR PROPERTY LINE AND 50' FROM WELL
- ANY BUILDING OR PROPERTY LINE AND 50' FROM WELL.

  3. CELLAR DRAINS, ROOF DRAINS OR FOOTING DRAINS SHALL NOT BE DISCHARGED IN OR INTO THE VICINITY OF ABSORPTION FIELD.
- 4. NO SWIMMING POOLS, DRIVEWAYS, OR STRUCTURES THAT MAY COMPACT THE SOIL
  SHALL BE CONSTRUCTED OVER ANY PORTION OF THE ARSORPTION FIELD.
- SHALL BE CONSTRUCTED OVER ANY PORTION OF THE ABSORPTION FIELD.

  5. NO TRENCHES TO BE INSTALLED IN WET SOIL.
- 6. RAKE SIDES AND BOTTOM OF TRENCH PRIOR TO PLACING GRAVEL IN
- 6. RAKE SIDES AND BOTTOM OF TRENCH PRIOR TO PLACING GRAVEL IN ABSORPTION TRENCH.
- 7. GROUT ALL PIPE PENETRATIONS TO CONC. SEPTIC TANK & DISTRIBUTION BOX.
- 8. DISTRIBUTION LINES ARE TO BE CAPPED.
- 9. THE PERIMETER OF THE ABSORPTION FIELD SHOULD BE GRADED TO DIVERT SURFACE WATER.
- 10. ALL NEWLY DISTURBED AREAS SHALL BE IMMEDIATELY STABILIZED UPON
- CONSTRUCTION COMPLETION USING GRASS SEED & MULCH.
  11. NO SEWAGE SYSTEM SHALL BE PLACED WITHIN 100' OF ANY WATER COURSE
- OR 35' DRAINAGE DITCH. 12. ALL LAUNDRY AND KITCHEN WASTES SHALL BE DISCHARGED INTO SEWAGE
- SYSTEM.
- 13. BENDS SHALL BE USED WHEN ENTRANCE OR EXIT FROM SEPTIC TANK IS NOT APPROXIMATELY STRAIGHT. IF BENDS ARE USED AT POINTS OTHER
- THAN ENTRANCE OR EXIT POINTS, THEN A CLEANOUT IS REQUIRED. 14. THE DESIGN AND LOCATION OF THE SANITARY FACILITIES SHALL NOT BE
- CHANGED WITHOUT RESUBMISSION FOR APPROVAL.

  15. HEAVY EQUIPMENT SHALL BE KEPT OFF THE AREA OF THE ABSORPTION
  FIELDS EXCEPT DURING THE ACTUAL CONSTRUCTION. THERE SHALL BE
- NO UNNECESSARY MOVEMENT OF CONSTRUCTION. THERE SHALL BE ABSORPTION FIELD AREA BEFORE, DURING, OR AFTER CONSTRUCTION.
- 16. THIS SYSTEM WAS NOT DESIGNED TO ACCOMMODATE GARBAGE GRINDERS, JACUZZI TYPE SPA TUBS OVER 100 GALLONS, OR WATER CONDITIONERS. AS SUCH, THESE ITEMS SHALL NOT BE INSTALLED UNLESS THE SYSTEM IS REDESIGNED TO ACCOUNT FOR THESE.
- 17. THERE MUST BE AN UNINTERRUPTED POSITIVE SLOPE FROM THE SEPTIC TANK (OR ANY PUMPING OR DOSING CHAMBER) TO THE HOUSE, ALLOWING
- SEPTIC GASES TO DISCHARGE THROUGH THE STACK VENT.

  18. THE PURCHASER OF THIS LOT SHALL BE PROVIDED WITH A COPY OF THE
- APPROVED PLANS AND AN ACCURATE AS—BUILT DRAWING OF ANY EXISTING SANITARY FACILITIES.
- 19. THE DESIGN ENGINEER WILL BE REQUIRED TO CERTIFY THE COMPLETED DISPOSAL FACILITY. 20. AN ASBUILT SURVEY AND CERTIFICATION SHALL BE PROVIDED TO THE
- 20. AN ASBUILT SURVEY AND CERTIFICATION SHALL BE PROVIDED TO THE TOWN OF NEWBURGH CODE ENFORCEMENT DEPARTMENT PRIOR TO ISSUANCE OF A CERTIFICATION OF OCCUPANCY.

#### STANDARD NOTES:

THE DESIGN, CONSTRUCTION AND INSTALLATION SHALL BE IN ACCORDANCE WITH THIS PLAN AND GENERALLY ACCEPTED STANDARDS IN EFFECT AT THE TIME OF CONSTRUCTION WHICH INCLUDE:

"APPENDIX 75—A, WASTE TREATMENT — INDIVIDUAL HOUSEHOLD SYSTEMS, NEW YORK STATE SANITARY CODE."

"WASTE TREATMENT HANDBOOK, INDIVIDUAL HOUSEHOLD SYSTEMS, NEW YORK STATE DEPARTMENT OF HEALTH." "RURAL WATER SUPPLY, NEW YORK STATE DEPARTMENT OF HEALTH."

"RURAL WATER SUPPLY, NEW YORK STATE DEPARTMENT OF HEALTH."
"PLANNING THE SUBDIVISION AS PART OF THE TOTAL ENVIRONMENT, NEW YORK STATE DEPARTMENT OF HEALTH."

"THIS PLAN IS APPROVED AS MEETING THE APPROPRIATE AND APPLIED TECHNICAL STANDARDS, GUIDELINES, POLICIES AND PROCEDURES FOR ARRANGEMENT OF SEWAGE DISPOSAL AND TREATMENT AND WATER SUPPLY FACILITIES.

ALL WELLS AND S.D.S. EXISTING OR APPROVED WITHIN 200' OF THE PROPOSED WELLS AND S.D.S. ARE SHOWN ON THIS PLAN ALONG WITH ANY OTHER ENVIRONMENTAL HAZARDS IN THE AREA THAT MAY AFFECT THE DESIGN AND FUNCTIONAL ABILITY OF THE S.D.S. AND WELL. IT SHALL BE DEMONSTRATED BY THE CONTRACTOR TO THE CERTIFYING ENGINEER THAT THE SEPTIC TANK IS SEALED, WATER TIGHT AND ACCEPTABLE FOR USE. THIS SHALL REQUIRE, AS A MINIMUM, THE FILLING OF THE TANK WITH WATER TO OBSERVE IF IT IS IN FACT SEALED, WATERTIGHT AND ACCEPTABLE FOR USE. ALL PROPOSED WELLS AND SERVICE LINES ON THIS PLAN ARE ACCESSIBLE FOR INSTALLATION AND PLACEMENT.

TRENCH BOTTOMS TO BE SET LEVEL AND PARALLEL TO EXISTING CONTOURS.

MAXIMUM DEPTH OF USABLE FILL PLUS 6" OF TOPSOIL SHALL NOT EXCEED 30".

TOWN OF NEWBURGH PROJECT #21-07
THIS SHEET IS INVALID AND VOID UNLESS ACCOMPANIED BY REMAINING SHEETS IN SET.

RE	VISIONS		
REV.:	DATE:	BY:	DESCRIPTION:
3	11/10/21	RMM	REVISED PER COMMENTS
2	10/15/21	RMM	REVISED PER COMMENTS
1	09/16/21	RBM	REVISED PER PB COMMENTS

#### **ENGINEER**

#### TALCOTT ENGINEERING DESIGN PLLC

1 GARDNERTOWN ROAD NEWBURGH, NY 12550 (845)-569-8400 (FAX)(845)-569-4583 TALCOTTDESIGN12@GMAIL.COM

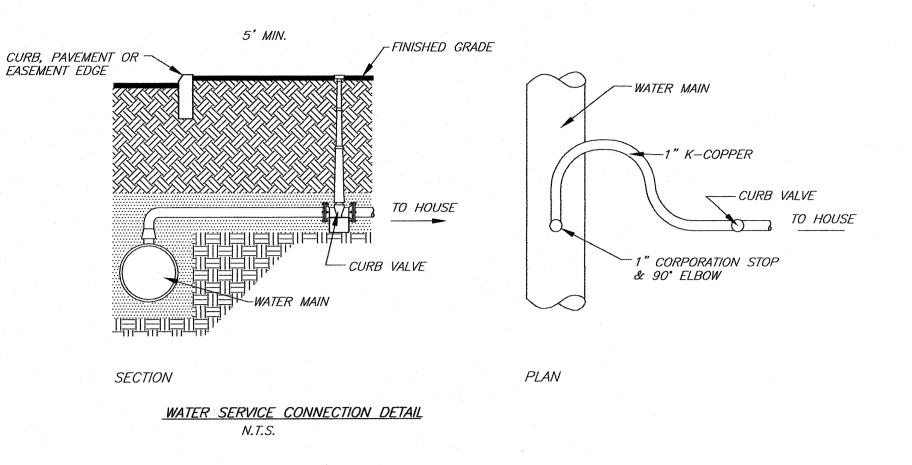
PROPOSED 2 LOT SUBDIVISION ENTITLED

SERVISS

1298 UNION AVENUE, 14-1-48

TOWN OF NEWBURGH, ORANGE COUNTY NY

DATE SCALE
CHARLES T. BROWN, P.E. 04/01/2021 NTS 20244—HSS 3 OF 4



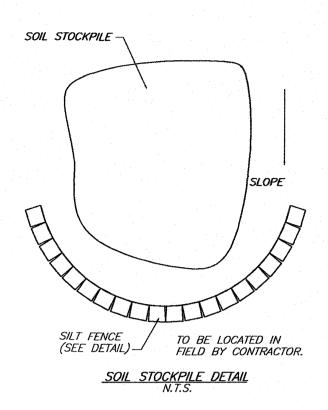
SAW CUT SAW CUT EXISTING ASPHALT EXISTING ASPHALT 12" ITEM 4 SUB BASE

> 1. ROAD PLATES MUST BE ON—SITE FOR ALL ROAD CUTS IN EXCESS OF 1/4 OF THE ROAD WIDTH.
> 2. VIBRATORY TYPE COMPACTOR MUST BE ON—SITE PRIOR TO COMMENCEMENT OF ROAD CUT. ALL FLAG PERSONNEL MUST BE ON-SITE PRIOR TO COMMENCEMENT OF ROAD CUT. 4. ALL LOOSE OR BROKEN BLACKTOP MUST BE

UNDISTURBED MATERIAL (TYP.)

FLEXIBLE PAVEMENT DETAIL AND TRENCH LIMITS
N.T.S.

TOWN OF NEWBURGH WATER SYTEM NOTES FOR SITE PLANS 1. "CONSTRUCTION OF POTABLE WATER UTILITIES AND CONNECTION TO THE TOWN OF NEWBURGH WATER SYSTEM REQUIRES A PERMIT FROM THE TOWN OF NEWBURGH WATER DEPARTMENT. ALL WORK AND MATERIALS SHALL CONFORM TO THE REQUIREMENTS OF THE NYSDOH AND THE TOWN OF NEWBURGH." 2. ALL WATER SERVICE LINES FOUR (4) INCHES AND LARGER IN DIAMETER SHALL BE CEMENT LINED CLASS 52 DUCTILE IRON PIPE CONFORMING TO ANSI\AWWA C151\A21.51 FOR DUCTILE IRON PIPE, LATEST REVISION. JOINTS SHALL BE EITHER PUSH-ON OR MECHANICAL JOINT AS REQUIRED. 3. THRUST RESTRAINT OF THE PIPE SHALL BE THROUGH THE USE OF JOINT RESTRAINT. THRUST BLOCKS ARE NOT ACCEPTABLE. JOINT RESTRAINT SHALL BE THROUGH THE USE OF MECHANICAL JOINT PIPE WITH RETAINER GLANDS, ALL FITTINGS AND VALVES SHALL ALSO BE INSTALLED WITH RETAINER GLANDS FOR JOINT RESTRAINT. RETAINER GLANDS SHALL BE EBBA IRON MEGALUG SERIES 1100 OR APPROVED EQUAL. THE USE OF A MANUFACTURED RESTRAINED JOINT PIPE IS ACCEPTABLE WITH PRIOR APPROVAL OF THE WATER DEPARTMENT. 4. ALL FITTINGS SHALL BE CAST IRON OR DUCTILE IRON, MECHANICAL JOINT, CLASS 250 AND CONFORM TO ANSI\AWWA C110\A21.10 FOR DUCTILE AND GRAY IRON FITTINGS OR ANSI\AWWA C153\A21.53 FOR DUCTILE IRON COMPACT FITTINGS, LATEST REVISION. 5. ALL VALVES 4 TO 12 INCHES SHALL BE RESILIENT WEDGE GATE VALVES CONFORMING TO ANSI\AWWA C509 SUCH AS MUELLER MODEL A-2360-23 OR APPROVED EQUAL. ALL GATE VALVES SHALL OPEN LEFT (COUNTERCLOCKWISE). TAPPING SLEEVE SHALL BE MECHANICAL JOINT SUCH AS MUELLER H-615 OR EQUAL. TAPPING VALVES 4 TO 12 INCHES SHALL BE RESILIENT WEDGE GATE VALVES CONFORMING TO ANSI\AWWA C509 SUCH AS MUELLER MODEL T-2360-19 OR APPROVED EQUAL. ALL TAPPING SLEEVES AND VALVES SHALL BE TESTED TO 150 PSI MINIMUM; TESTING OF THE TAPPING SLEEVE AND VALVE MUST BE WITNESSED AND ACCEPTED BY THE TOWN OF NEWBURGH WATER DEPARTMENT PRIOR TO CUTTING INTO 7. ALL HYDRANTS SHALL BE CLOW-EDDY F-2640 CONFORMING TO AWWA STANDARD C502, LATEST REVISION. ALL HYDRANTS SHALL INCLUDE A 5 1/4 INCH MAIN VALVE OPENING, TWO 2 1/2 INCH DIAMETER NPT HOSE NOZZLES, ONE 4 INCH NPT STEAMER NOZZLE, A 6 INCH DIAMETER INLET CONNECTION AND A 1 1/2 INCH PENTAGON OPERATING NUT. ALL HYDRANTS SHALL OPEN LEFT (COUNTER-CLOCKWISE). HYDRANTS ON MAINS TO BE DEDICATED TO THE TOWN SHALL BE EQUIPMENT YELLOW. HYDRANTS LOCATED ON PRIVATE PROPERTY SHALL BE RED. 8. ALL WATER SERVICE LINES TWO (2) INCHES IN DIAMETER AND SMALLER SHALL BE TYPE K COPPER TUBING. CORPORATION STOPS SHALL BE MUELLER H-15020N FOR % AND 1 INCH, MUELLER H-15000N OR B-25000N FOR 1 1/2 AND 2 INCH SIZES. CURB VALVES SHALL BE MUELLER H-1502-2N FOR % AND 1 INCH AND MUELLER B-25204N FOR 1 1/2 AND 2 INCH SIZES. CURB BOXES SHALL BE MUELLER H-10314N FOR % AND 1 INCH AND MUELLER H-10310N FOR 1 1/2 AND 2 INCH SIZES. 9. ALL PIPE INSTALLATION SHALL BE SUBJECT TO INSPECTION BY THE TOWN OF NEWBURGH WATER DEPARTMENT. THE CONTRACTOR SHALL BE RESPONSIBLE FOR COORDINATING ALL INSPECTIONS AS REQUIRED WITH THE TOWN OF NEWBURGH WATER DEPARTMENT. 10. THE WATER MAIN SHALL BE TESTED, DISINFECTED AND FLUSHED IN ACCORDANCE WITH THE TOWN OF NEWBURGH REQUIREMENTS. ALL TESTING, DISINFECTION AND FLUSHING SHALL BE COORDINATED WITH THE TOWN OF NEWBURGH WATER DEPARTMENT. PRIOR TO PUTTING THE WATER MAIN IN SERVICE SATISFACTORY SANITARY RESULTS FROM A CERTIFIED LAB MUST BE SUBMITTED TO THE TOWN OF NEWBURGH WATER DEPARTMENT. THE TEST SAMPLES MUST BE COLLECTED BY A REPRESENTATIVE OF THE TESTING LABORATORY AND WITNESSED BY THE WATER DEPARTMENT. 11. THE FINAL LAYOUT OF THE PROPOSED WATER AND/OR SEWER CONNECTION, INCLUDING ALL MATERIALS, SIZE AND LOCATION OF SERVICE AND ALL APPURTENANCES, IS SUBJECT TO THE REVIEW AND APPROVAL OF THE TOWN OF NEWBURGH WATER AND/OR SEWER DEPARTMENT. NO PERMITS SHALL BE ISSUED FOR A WATER AND/OR SEWER CONNECTION UNTIL A FINAL LAYOUT IS APPROVED BY THE RESPECTIVE DEPARTMENT.



VEGETATION REQUIREMENTS

FOLLOWING MIX AND RATES

1.) SITE PREPARATION Á. INSTALL NEEDED WATER AND EROSION CONTROL MEASURES AND BRING AREA TO BE SEEDED TO DESIRED GRADES USING A MINIMUM OF 4 IN. TOPSOIL. B. PREPARE SEEDBED BY LOOSENING SOIL TO A DEPTH OF 4-6 INCHES. LIME TO A PH OF 6.5

E. FERTILIZE AS PER SOIL TEST OR, IF FERTILIZER MUST BE APPLIED BEFORE SOIL TEST RESULTS ARE RECEIVED, APPLY 850 POUNDS OF 5-10-10 OR EQUIVALENT PER ACRE (20 LBS/1,000 SQ. FT.)

F. INCORPORATE LIME AND FERTILIZER IN TOP 2-4 INCHES OF TOPSOIL. G. SMOOTH. REMOVE ALL STONES OVER 1 INCH IN DIAMETER, STICKS, AND FOREIGN MATTER FROM THE SURFACE. FIRM THE 2.) PLANTING—SUNNY LOCATION.

USE A CULTIPACKER TYPE SEEDER IF POSSIBLE. SEED TO A DEPTH OF 1/8 TO 1/4 INCH. IF SEED IS TO BE BROADCAST, CULTIPACK OR ROLL AFTER SEEDING, IF HYDROSEEDED, LIME AND FERTILIZER MAY BE APPLIED THROUGH THE SEEDER AND ROLLING IS NOT PRACTICAL. SEED USING THE

SPECIES (% BY WEIGHT)
65% KENTUCKY BLUEGRASS BLEN

20% PERENNIAL RYEGRASS 0.6-0.8 15% FINE FENSCUE 0.4 - 0.63.0-4.0 *130–175* 100% TALL FENSCUE, TURF—TYPE, FINE LEAF 150-200 3.4-4.6

3.) WHEN USING THE CULTIPACKER OR BROADCAST SEED METHOD, MULCH USING SMALL GRAIN STRAW, APPLIED AT A RATE OF 2 TÓNS PER ACRE; AND ANCHOR WITH A NETTING OR TACKIFIER. HYDROSEED APPLICATIONS SHOULD INCLUDE MULCH, FERTILIZER AND SEED. COMMON WHITE CLOVER CAN BE ADDED TO MIXTURES AT THE RATE OF 1-2 LBS/ACRE TO HELP MAINTAIN GREEN COLOR DURING THE DRY SUMMER PERIOD, HOWEVER, THEY WILL NOT WITHSTAND HEAVY TRAFFIC. FERTILIZING—FIRST YEAR, (SPRING SEEDLINGS) THREE TO FOUR WEEKS AFTER POUND NITROGEN/1,000 SQUARE FEET USING A COMPLETE FERTILIZER WITH A 2-1-1 OR 4-1-3 RATIO OR AS RECOMMENDED BY SOIL TEST RESULTS, FOR SUMMER AND EARLY FALL SEEDINGS, APPLY AS ABOVE UNLESS AIR TEMPERATURES ARE ABOVE 85°F FOR EXTENDED PERIOD. WAIT LINTIL HEAT WAVE IS OVER TO FERTILIZE. FOR LATE FALL/ WINTER SEEDINGS, FERTILIZE IN SPRING. RESTRICT USE—NEW SEEDLINGS SHOULD BE PROTECTED

FROM USE FOR ONE FULL YEAR TO ALLOW DEVELOPMENT OF A DENSE SOD WITH GOOD ROOT STRUCTURE

### CONSTRUCTION SCHEDULE FOR EACH LOT

1. OBTAIN PLAN APPROVAL AND OTHER APPLICABLE PERMITS. 2. FLAG THE WORK LIMITS

3. HOLD PRE-CONSTRUCTION CONFERENCE AT LEAST ONE WEEK PRIOR TO STARTING CONSTRUCTION.

4. INSTALL TEMPORARY GRAVEL CONSTRUCTION ENTRANCE/EXIT. 5. INSTALL SILT FENCE

6. COMPLETE SITE CLEARING 7. ROUGH GRADE SITE, STOCKPILE TOPSOIL, INSTALL DRIVEWAY CULVERT

8. EXCAVATE FOR FOUNDATION 9. BUILD FOUNDATION

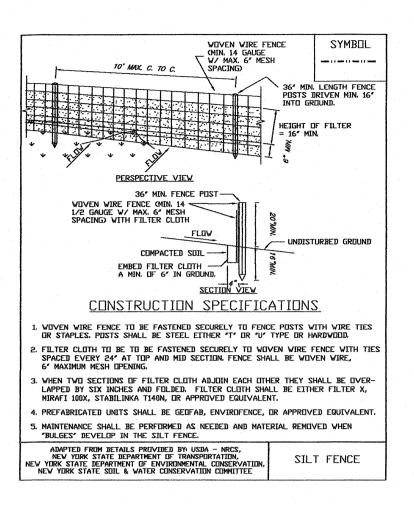
10. FRAME HOUSE 11. BACKFILL FOUNDATION

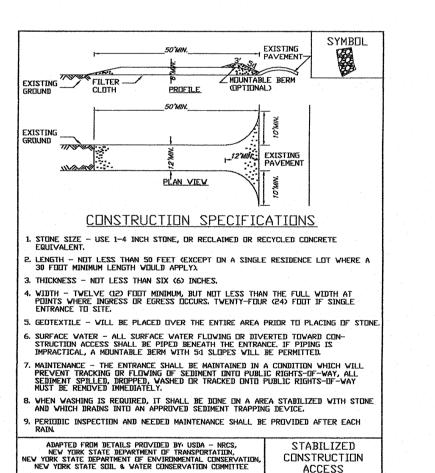
12. FINISH THE SLOPES AROUND BUILDINGS AS SOON AS ROUGH GRADING IS COMPLETE. LEAVE THE SURFACE SLIGHTLY

ROUGHENED AND VEGETATE AND MULCH IMMEDIATELY. 13. COMPLETE FINAL GRADING FOR DRIVEWAY AND BUILDING.

14. AFTER THE SITE IS STABILIZED, REMOVE ALL TEMPORARY MEASURES AND INSTALL PERMANENT VEGETATION ON THE DISTURBED

15. ESTIMATED TIME BEFORE FINAL STABILIZATION——9 MONTHS.






TOWN OF NEWBURGH PROJECT #21-07 THIS SHEET IS INVALID AND VOID UNLESS ACCOMPANIED BY REMAINING SHEETS IN SET.

CONSTRUCTION

RE	VISIONS		
REV.:	DATE:	BY:	DESCRIPTION:
3	11/10/21	RMM	REVISED PER COMMENTS
2	10/15/21	RMM	REVISED PER COMMENTS
1	09/16/21	RBM	REVISED PER PB COMMENTS

#### **ENGINEER**



## TALCOTT ENGINEERING DESIGN PLLC

1 GARDNERTOWN ROAD NEWBURGH, NY 12550 (845)–569–8400 (FÀX)(845)-569-4583 TALCOTTDESIGN12@GMAIL.COM

PROPOSED 2 LOT SUBDIVISION ENTITLED **SERVISS** 

1298 UNION AVENUE, 14-1-48 TOWN OF NEWBURGH, ORANGE COUNTY NY

04/01/2021 NTS 20244-HSS 4 OF 4